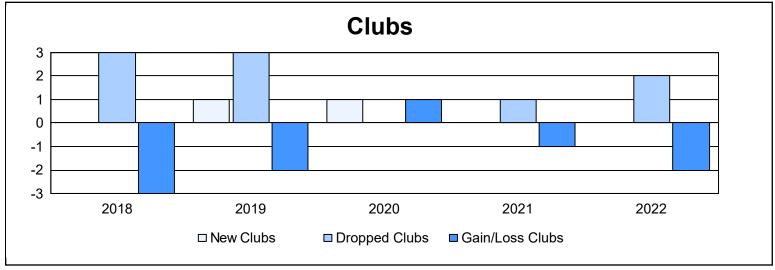
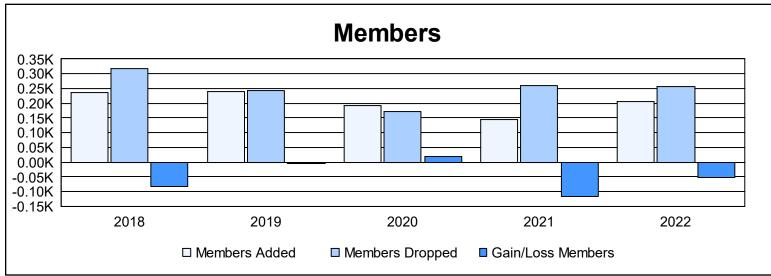
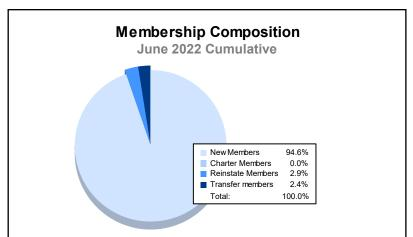
District 2 S1

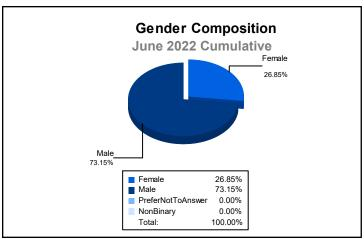
As of June 2022 Cumulative

Year	New Clubs	Dropped Clubs	Gain/ Loss Clubs	New Members	Charter Members	Reinstate Members	Transfer Members	Total Member Added	Total Members Dropped	Gain/ Loss Members
2017-2018	0	3	-3	193	20	8	16	237	319	-82
2018-2019	1	3	-2	172	54	4	9	239	244	-5
2019-2020	1	0	1	159	23	8	3	193	173	20
2020-2021	0	1	-1	122	7	8	6	143	261	-118
2021-2022	0	2	-2	194	0	6	5	205	256	-51
Average	0	2	-1	168	21	7	8	203	251	-47









MBR0065 Page 2 of 2 9/12/2022 2:34:36PM